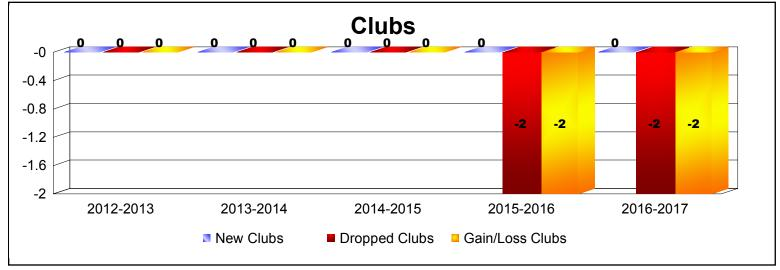
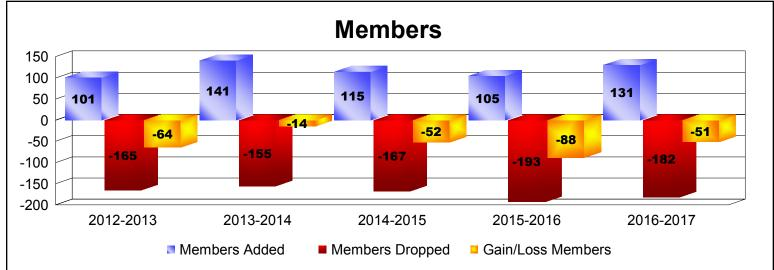
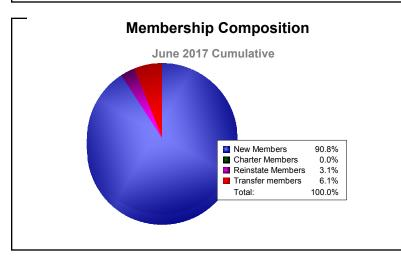
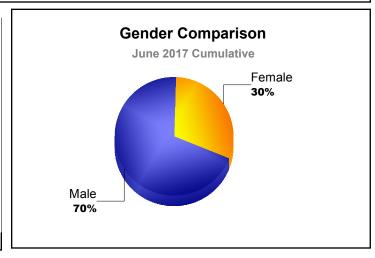
District 31 I As of June 2017 Cumulative

Year	New Clubs	Dropped Clubs	Gain/ Loss Clubs	New Members	Charter Members	Reinstate Members	Transfer Members	Total Member Added	Total Members Dropped	Gain/ Loss Members
2012-2013	0	0	0	84	1	8	8	101	-165	-64
2013-2014	0	0	0	114	0	7	20	141	-155	-14
2014-2015	0	0	0	94	2	5	14	115	-167	-52
2015-2016	0	-2	-2	96	1	4	4	105	-193	-88
2016-2017	0	-2	-2	119	0	4	8	131	-182	-51
Average	0	-1	-1	101	1	6	11	119	-172	-54









MBR0065 Page 1 of 1 7/21/2017 12:51:42PM